

84, avenue Jean-Jaurès Champs-sur-Marne FR-77447 Marne-la-Vallée Cedex 2

Tél. : + 33 (0)1 64 68 82 82 Fax : + 33 (0)1 60 05 70 37 E-mail : etics@cstb.fr Site internet : www.cstb.fr

according to Article 29 of Regulation (UE) No 305/2011



EOTA Member Membre de l'EOTA www.eota.eu

Assessment

European Technical ETA-19/0856-version 1 of 08/04/2020

GENERAL PART

Technical Assessment Body issuing the European Technical Assessment:

Trade name of the construction product:

Product family to which the construction product belongs:

Manufacturer:

Manufacturing plant(s):

This European Technical Assessment contains:

This European Technical Assessment is issued in accordance with regulation (EU) No 305/2011, on the basis of:

Centre Scientifique et Technique du Bâtiment (CSTB)

ARMATERM POUDRE EG PSE

Product Area Code: 04 **External Thermal Insulation Composite System** with rendering (ETICS)

ZOLPAN S.A.S

17 quai Joseph Gillet FR - 69316 LYON Cedex 4

Cromology Research & Industry 71 boulevard du Général Leclerc FR - 92583 Clichv

21 pages including 3 Annexes which form an integral part of this assessment

Annex 4 contains confidential information and is not included in the European Technical Assessment when that assessment is publicly available

European Technical Approval Guideline No 004 (ETAG 004), edition 2013, used as European Assessment Document (EAD)

Translations of this European Technical Assessment in other languages shall fully correspond to the original issued document and should be identified as such.

Communication of this European Technical Assessment, including transmission by electronic means, shall be in full (excepted the confidential Annex(es) referred to above). However, partial reproduction may be made, with the written consent of the CSTB. Any partial reproduction has to be identified as such.



SPECIFIC PART

1. Technical description of the product

The External Thermal Insulation Composite System "**ARMATERM POUDRE EG PSE**", subject to this European Technical Assessment (hereinafter ETA) and called ETICS in the following text, is a kit designed and installed in accordance with the Manufacturer's instructions, deposited with the CSTB. The ETICS comprises the components listed in the following table, which are factory-produced by the Manufacturer or a supplier. The ETICS is made up on site from these components.

The ETICS also includes ancillary materials which are defined in clause 3.2.2.5 of the ETAG 004¹. They shall be used in accordance with the Manufacturer's instructions.

The ETICS is described according to its method of fixing, as defined in clause 2.2 of the ETAG 004.

Method of fixing	Component	Coverage (kg/m²)	Thickness (mm)
	Insulation products		
	Expanded polystyrene (EPS) boards, see Annex 1 (1/4) to Annex 1 (4/4)		
	- "Standard" expanded polystyrene (EPS) panels	/	20 to 300
	 "Special" expanded polystyrene (EPS) panels "Panneaux à bossage": panels with groove on the surface to be covered by the base coat 	/	60 to 300
Bonded ETICS	Adhesives		
(purely bonded or bonded with supplementary anchors)	ARMATERM COLLE POUDRE: white cement-based powder requiring addition of about 17% wt. water.	2.6 to 3.5 [powder]	_
	ARMATERM COLLE 3C+ : grey cement- based powder requiring addition of 21 to 22% wt. water.	2.6 to 3.5 [powder]	_
	ARMATERM COLLE POUDRE EG: grey cement-based powder requiring addition of about 21% wt. water.	2.6 to 3.5 [powder]	—
	Supplementary anchors for insulation produ	ucts	
	Plastic anchors, see Annex 2		—
	Insulation products		
Mechanically fixed ETICS with anchors and supplementary adhesive	Expanded polystyrene (EPS) boards, see Annex 1 (1/4) to Annex 1 (4/4)		
	- "Standard" expanded polystyrene (EPS) panels	/	60 to 300
	- "Special" expanded polystyrene (EPS) panels "Panneaux à bossage": panels with groove on the surface to be covered by the base coat	/	60 to 300

¹ ETAG 004 is available on the EOTA website: <u>www.eota.eu</u>.



Method of fixing	Component	Coverage (kg/m²)	Thickness (mm)	
	Supplementary adhesives			
Mechanically fixed ETICS with anchors and	ARMATERM COLLE POUDRE: white cement-based powder requiring addition of about 17% wt. water.	2.6 to 3.5 [powder]	_	
	ARMATERM COLLE 3C+ : grey cement- based powder requiring addition of 21 to 22% wt. water.	2.6 to 3.5 [powder]	_	
supplementary adhesive	ARMATERM COLLE POUDRE EG: grey cement-based powder requiring addition of about 21% wt. water.	2.6 to 3.5 [powder]	_	
	Anchors for insulation products			
	Plastic anchors, see Annex 2		_	
	Base coat		L	
	ARMATERM COLLE POUDRE EG: powder requiring addition of 22 to 23 % wt. water, consisting of grey cement, a vinylic micronised copolymer, calcium carbonate and silica as particles and specific additives.	About 4.5 [powder]	Mean (dry): 3.5 Minimal (dry): 3.0	
	Meshes		• •	
	Glass fibre meshes (standard, special: "treillis à bossage" and reinforced), see Annex 3 (1/2) and (2/2)			
	Key coats			
	ARMAFOND: ready-to-use pigmented liquid, acrylic binder, to apply optionally before ARMATERM 101 FX, ARMATERM 201 FX, ARMATERM 202 FX, ARMATERM 301 FX, SILEXTRA TALOCHÉ FX and ZOLGRANIT finishing coats.	0.15 to 0.20		
Every method of fixing	SILENZZO FOND: uncoloured liquid, silicate binder requiring addition of 100% wt. SILENZZO LISSE to apply mandatory before silicate finishing coats.	0.10 to 0.15 [prepared]		
	Finishing coats		• •	
	Ready-to-use pastes – acrylic binder:			
	- ARMATERM 202 FX (particles size 1.0 mm)	1.7 to 2.2	Pogulated by	
	- ARMATERM 201 FX (particles size 1.6 mm)	1.8 to 2.3	Regulated by particle size	
	- ARMATERM 301 FX (particles size 1.6 mm)	1.9 to 2.6		
	- ARMATERM 101 FX (particles size 2.5 mm)	2.5 to 3.1		
	For applications between 1 and 15°C, these pas wt. of ARMATERM ACCÉLÉRATEUR (powder mineral filler) to accelerate their drying.			
	Ready-to-use paste – acrylic binder with siloxane: - SILEXTRA TALOCHÉ FX (particles size 1.0 mm)	1.8 to 2.3	Regulated by particle size	
For applications between 1 and 15°C, this paste can be mixed with 4 to of ARMATERM ACCÉLÉRATEUR (powder made of hydraulic binder mineral filler) to accelerate its drying.				



Method of fixing	Component	Coverage (kg/m²)	Thickness (mm)
	Ready-to-use paste – silicate binder: SILENZZO TALOCHÉ (particles size 1.0 mm)	1.5 to 2.0	Regulated by particle size
	Ready-to-use paste – acrylic binder with coloured marble aggregates: ZOLGRANIT (particles size 1.8 mm)	3.5 to 4.1	Regulated by particle size
Every method of fixing	Cement-based powder associated with a decorative paint: ARMATERM COLLE POUDRE EG with SILENZZO LISSE :		
	 ARMATERM COLLE POUDRE EG: same product as base coat SILENZZO LISSE: silicate-based pigmented liquid, requiring addition of about 10 to 20% wt. SILENZZO FOND. This paint can also be used to cover the groove of the "Special" expanded polystyrene (EPS) 	About 2.0 [powder] About 0.4 [prepared]	About 1.5
Ancillary materials	panels. Descriptions in accordance with § 3.2.2.5 of the ETAG 004. Remain under the ETA-Manufacturer responsibilities.		

The ETICS is designed to give the walls to which it is applied satisfactory thermal insulation. The minimum thermal resistance of the ETICS shall be higher than 1.0 m^2 .K/W.

The components are protected from moisture during transport and storage by means of appropriate packaging, unless other measures are foreseen by the Manufacturer for this purpose.



2. Specification of the intended use in accordance with the applicable European Assessment Document (hereinafter EAD)

This ETICS is intended to be used as thermal insulation of buildings' external walls made of masonry (bricks, blocks, stones, *etc.*) or concrete (cast on site or as prefabricated panels).

The ETICS can be installed on new or existing (retrofit) vertical walls. It can also be installed on horizontal or inclined surfaces which are not exposed to precipitation.

The ETICS is made of non-load bearing construction elements. It does not contribute directly to the stability of the walls on which it is installed, but it can contribute to durability by providing enhanced protection from the effect of weathering.

The ETICS is not intended to ensure the airtightness of the walls.

The provisions made in this ETA are based on an assumed working life of at least 25 years, provided that the construction works are subject to appropriate design, execution, maintenance and repair. The indications given as to the working life cannot be interpreted as a guarantee given by the Manufacturer or the Technical Assessment Body, but should only be regarded as a means for choosing the appropriate products in relation to the expected economically reasonable working life of the works.

Design, execution, maintenance and repair of the construction works shall take into account principles given in chapter 7 of the ETAG 004 and shall be done in accordance with national instructions.

3. Performances of the product and references to the methods used for their assessment

Performances of the ETICS, related to the basic requirements for construction works (hereinafter BWR), were determined according to chapters 4, 5 and 6 of the ETAG 004.

These performances, given in the following paragraphs, are valid as long as the components are the ones described in § 1 and Annexes 1 to 3 of this ETA.

3.1 Mechanical resistance and stability (BWR 1)

Not relevant.



3.2 Safety in case of fire (BWR 2)

Reaction to fire

Configuration	Declared organic content ⁽¹⁾	Declared flame retardant content ⁽¹⁾	Class according to EN 13501-1
 Adhesives / supplementary adhesives: ARMATERM COLLE POUDRE ARMATERM COLLE POUDRE EG ARMATERM COLLE 3C+ Insulation products: EPS boards, reaction to fire Class E, thickness ≤ 300 mm, 	Base coat: 3.2%	Base coat: 0.0%	
density ≤ 22 kg/m ³ • Base coat: ARMATERM COLLE POUDRE EG	Key coat: 11.8%	Key coat: 0.0%	C-s2, d0
 Key coat: ARMAFOND Meshes: SSA-1363 F+ R 131 A 101 C+ R 131 A 102 C+ 	Finishing coat: 8.2%	Finishing coat: 0.0%	
 Finishing coat: ZOLGRANIT Adhesives / supplementary adhesives: ARMATERM COLLE POUDRE 			
 ARMATERM COLLE POUDRE EG ARMATERM COLLE 3C+ Insulation products: EPS boards, reaction to fire Class E, 	Base coat: 3.2%		
thickness ≤ 300 mm, density ≤ 20 kg/m ³ • Base coat: ARMATERM COLLE POUDRE EG	Key coats: 11.8 to 46.9%	Base coat: 0.0%	
 Key coats: ARMAFOND SILENZZO FOND 	Finishing coats: 5.8 to 10.1%	Key coats: 0.0%	B-s2, d0
 Meshes: SSA-1363 F+ R 131 A 101 C+ R 131 A 102 C+ Finishing coats: 	Except for ARMATERM COLLE POUDRE EG (3.2%) with SILENZZO LISSE (11.3%)	Finishing coats: 0.0 to 18.3%	
 ARMATERM 101 FX / 201 FX / 202 FX/ 301 FX⁽²⁾ SILEXTRA TALOCHÉ FX⁽²⁾ SILENZZO TALOCHÉ ARMATERM COLLE POUDRE EG with SILENZZO FOND + SILENZZO LISSE 			

⁽¹⁾ Percentage declared by the Manufacturer, relative to the dried weight of the component as delivered.

⁽²⁾ With or without ARMATERM ACCÉLÉRATEUR.

Note: a European reference fire scenario has not been laid down for façades. In some Member States, the classification of ETICS according to EN 13501-1 might not be sufficient for the use in façades. An additional assessment of ETICS according to national provisions (e.g., on the basis of a large scale test) might be necessary to comply with Member States regulations, until the existing European classification system has been completed.



3.3 Hygiene, health and the environment (BWR 3)

3.3.1 Water absorption – capillarity test

- 3.3.1.1 Water absorption of the base coat
 - After 1 hour: water absorption < 1 kg/m²
 - After 24 hours: water absorption < 0.5 kg/m²

3.3.1.2 Water absorption of the rendering system

Rendering system:	Water absorptio	on after 24 hours
Base coat + finishing coat indicated below	< 0.5 kg/m²	≥ 0.5 kg/m²
With or without ARMAFOND: - ARMATERM 202 FX ⁽¹⁾ - ARMATERM 201 FX ⁽¹⁾ - ARMATERM 301 FX ⁽¹⁾ - ARMATERM 101 FX ⁽¹⁾	Х	
With or without ARMAFOND: SILEXTRA TALOCHÉ FX ⁽¹⁾	Х	
With SILENZZO FOND: SILENZZO TALOCHÉ	Х	
With or without ARMAFOND: ZOLGRANIT	Х	
ARMATERM COLLE POUDRE EG with SILENZZO FOND + SILENZZO LISSE		Х

⁽¹⁾ With or without ARMATERM ACCÉLÉRATEUR.



3.3.2 Watertightness

3.3.2.1 Hygrothermal behaviour

Heat-rain and heat-cold cycles have been performed on a rig. The ETICS is assessed as resistant to hygrothermal cycles.

3.3.2.2 Freeze-thaw behaviour

Rendering system with finishing coat ARMATERM COLLE POUDRE EG with SILENZZO FOND and SILENZZO LISSE: freeze / thaw cycles were not performed.

Rendering systems with the other finishing coats: water absorptions of both the base coat and the rendering systems are less than 0.5 kg/m² after 24 hours and the ETICS is therefore assessed as freeze/thaw resistant.

3.3.3 Impact resistance

	Use category		
Rendering system: Base coat + finishing coat indicated below	single standard mesh	double standard mesh	reinforced mesh + standard mesh
With or without ARMAFOND: - ARMATERM 202 FX ⁽¹⁾ - ARMATERM 201 FX ⁽¹⁾ - ARMATERM 301 FX ⁽¹⁾ - ARMATERM 101 FX ⁽¹⁾	Category III		Category I
With or without ARMAFOND: SILEXTRA TALOCHÉ FX ⁽¹⁾	Category III Category II		gory II
With SILENZZO FOND: SILENZZO TALOCHÉ	Category III Category		Category I
With or without ARMAFOND: ZOLGRANIT	Category III	Category II	Category I
ARMATERM COLLE POUDRE EG with SILENZZO FOND + SILENZZO LISSE	Category III		

⁽¹⁾ With or without ARMATERM ACCÉLÉRATEUR.



3.3.4 Water vapour permeability – resistance to water vapour diffusion

Rendering system: Base coat + finishing coat indicated below	Equivalent air thickness <i>s</i> d (m)
With or without ARMAFOND: - ARMATERM 202 FX ⁽¹⁾ - ARMATERM 201 FX ⁽¹⁾ - ARMATERM 301 FX ⁽¹⁾ - ARMATERM 101 FX ⁽¹⁾	≤ 1.0 (Test result obtained with: ARMATERM 101 FX: 0.7 ARMAFOND + ARMATERM 101 FX: 0.8)
With or without ARMAFOND: SILEXTRA TALOCHÉ FX ⁽¹⁾	≤ 1.0 (Test result obtained with: SILEXTRA TALOCHÉ FX: 0.4 ARMAFOND + SILEXTRA TALOCHÉ FX: 0.5)
With SILENZZO FOND:	≤ 1.0
SILENZZO TALOCHÉ	(Test result obtained: 0.2)
With or without ARMAFOND:	≤ 1.0
ZOLGRANIT	(Test result obtained: 0.5)
ARMATERM COLLE POUDRE EG with	≤ 1.0
SILENZZO FOND + SILENZZO LISSE	(Test result obtained: 0.1)

⁽¹⁾ With or without ARMATERM ACCÉLÉRATEUR.

3.3.5 Release of dangerous substances

The ETICS belong to Category S/W2, according to EOTA Technical Report No 034.

A written declaration was submitted by the Manufacturer.

In addition to the specific clauses relating to dangerous substances contained in this ETA, there may be other requirements applicable to the ETICS falling within its scope (e.g., transposed European legislation and national laws, regulations and administrative provisions). In order to meet the provisions of the Regulation (EU) No 305/2011, these requirements need also to be complied with, when and where they apply.



3.4 Safety and accessibility in use (BWR 4)

3.4.1 Bond strength

3.4.1.1 Bond strength of the base coat onto insulation product

- Initial state: bond strength ≥ 0.08 MPa
- After hygrothermal cycles: bond strength ≥ 0.08 MPa
- After freeze-thaw cycles: test not performed (see § 3.3.2.2 of this ETA)

3.4.1.2 Bond strength of the adhesives onto substrate and insulation product

ARMATERM COLLE POUDRE, ARMATERM COLLE 3C+ and ARMATERM COLLE POUDRE EG:

	Bond strength (MPa) after:		
	Initial state	48 h immersion water + 2 h at 23°C-50% RH	48 h immersion water + 7 days at 23°C-50% RH
Concrete	≥0.25	≥ 0.08	≥ 0.25
Insulation product	≥ 0.08	≥ 0.03	≥ 0.08

The ETICS can so be installed on the substrate with application of the adhesive on the following minimal surfaces:

	Tensile strength perpendicular to the faces of EPS		he faces of EPS
	≥ 100 kPa	≥ 120 kPa	≥ 150 kPa
ARMATERM COLLE POUDRE			
ARMATERM COLLE 3C+	30%	25%	20%
ARMATERM COLLE POUDRE EG			

3.4.2 Fixing strength (transverse displacement)

Test not required because the ETICS fulfils the following criteria:

E.d < 50,000 N/mm

- *E* modulus of elasticity of the base coat without mesh (MPa)
- *d* mean dried thickness of the base coat (mm)



3.4.3 Resistance to wind load

3.4.3.1 Resistance to wind load of mechanically-fixed ETICS using anchors

	Plate diameter (mm)		≥ 60		
Anchors	Plate stiffness (kN/mm)	≥ 0.3			
	Туре	EPS boards			
Insulation product	Tensile strength perpendicular to the face (kPa)	≥ 120			
	Thickness (mm)	≥ 60	≥ 80	≥ 100	
	Anchors not placed at	Minimal: 506	Minimal: 649	Minimal: 658	
Maximum load	the panel joints: <i>R</i> _{panel} (N)	Average: 512	Average: 657	Average: 688	
(Pull-through test)	Anchors placed at the	Minimal: 429	Minimal: 554	Minimal: 611	
	panel joints: <i>R</i> _{joint} (N)	Average: 455	Average: 570	Average: 616	

	Anchors Plate stiffness		≥ 60		
Anchors			≥ 0.6	≥ 0.6	
	Туре		EPS boards		
Insulation product	Tensile strength perpendicular to the face (kPa)	≥ 120			
	Thickness (mm)		≥ 80	≥ 100	
	Anchors not placed at	Minimal: 509	Minimal: 707	Minimal: 949	
Maximum load	the panel joints: <i>R</i> _{panel} (N)	Average: 520	Average: 720	Average: 968	
(Pull-through test)	Anchors placed at the	Minimal: 433	Minimal: 610	Minimal: 806	
	panel joints: <i>R</i> _{joint} (N)	Average: 464	Average: 617	Average: 821	

For the use of anchors mounted countersunk, the above indicated values apply for insulation thickness greater or equal to 80 mm and plate diameter equal to 60 mm.

Anchors which can be used are described in Annex 2 of this ETA.



	Trade name	termoz SV II ecotwist
Anchors	Helix dimensione (mm)	Diameter: 66
	Helix dimensions (mm)	Height: 27
	Туре	EPS boards
Insulation product	Tensile strength perpendicular to the face (kPa)	≥ 120
	Thickness (mm)	≥ 100
	Anchors not placed at the panel joints:	Minimal: 570
Maximum load	panter ()	Average: 590
(Pull-through test) Anchors placed at the panel joints: <i>R</i> _{joint} (N)	Anchors placed at the panel joints:	Minimal: 350
	Average: 440	

Anchor termoz SV II ecotwist can only be used as mounted countersunk.

The design wind load resistance of the ETICS fixed with anchors is determined as follows:

$$R_{\rm d} = \frac{R_{\rm panel}.\,n_{\rm panel} + R_{\rm joint}.\,n_{\rm joint}}{\gamma}$$

 n_{panel} number of anchors not placed at the panel joints, per m²

*n*_{joint} number of anchors placed at the panel joints, per m²

γ national safety factor

3.4.4 Width of crack – Render Strip Tensile Test

No performance was determined for the ETICS.

3.5 **Protection against noise (BWR 5)**

No performance was determined for the ETICS.

3.6 Energy economy and heat retention (BWR 6)

Thermal resistance and thermal transmittance are defined in clause 5.1.6 of the ETAG 004.

3.7 Sustainable use of natural resources (BWR 7)

No performance was determined for the ETICS.



3.8 Aspects of durability and serviceability

Bond strength after ageing:

Rendering system: Base coat + finishing coat indicated below	Bond strength (MPa)
With or without ARMAFOND: - ARMATERM 202 FX ⁽¹⁾ - ARMATERM 201 FX ⁽¹⁾ - ARMATERM 301 FX ⁽¹⁾ - ARMATERM 101 FX ⁽¹⁾	
With or without ARMAFOND: SILEXTRA TALOCHÉ FX ⁽¹⁾	
With SILENZZO FOND: SILENZZO TALOCHÉ	≥ 0.08
With or without ARMAFOND: ZOLGRANIT	
ARMATERM COLLE POUDRE EG with SILENZZO FOND + SILENZZO LISSE	

⁽¹⁾ With or without ARMATERM ACCÉLÉRATEUR.



4. Assessment and verification of constancy of performance (hereinafter AVCP) system applied, with reference to its legal base

According to Decision 97/556/EC (Decision of the Commission of 14 July 1997, L 229 of 20.8.1997, p. 15), as amended by Decision 2001/596/EC (Decision of the Commission of 8 January 2001, L 209 of 2.8.2001, p. 33)², the systems of AVCP given in the following table apply:

Product	Intended use	Levels or classes (Reaction to fire)	System
	in external walls subject to	A1 ⁽¹⁾ , A2 ⁽¹⁾ , B ⁽¹⁾ or C ⁽¹⁾	1
External Thermal Insulation Composite Systems with rendering	fire regulation	- A1 ⁽²⁾ , A2 ⁽²⁾ , B ⁽²⁾ , C ⁽²⁾ - D, E, F - (A1 to E) ⁽³⁾	2+
	in external walls not subject to fire regulation	any	2+

- ⁽¹⁾ Products/materials for which as clearly identifiable stage in the production process results in an improvement of the reaction to fire classification (e.g. an addition of fire retardants or a limiting of organic material).
- ⁽²⁾ Products/materials not covered by footnote 1.
- ⁽³⁾ Products/materials that do not require to be tested for reaction to fire (e.g. Products/materials of Classes A1 according to Commission Decision 96/603/EC).

The systems of AVCP are described in Annex V of Regulation (EU) No 305/2011, as amended by Delegated Regulation (EU) No 568/2014.

5. Technical details necessary for the implementation of the AVCP system, as provided for in the applicable EAD

Technical details necessary for the implementation of the AVCP system are laid down in the control plan deposited at the CSTB.

The control plan is given in Annex 4. As the control plan contains confidential information, Annex 4 is not included in the published parts of this ETA.

Issued in Marne-la-Vallée on 08/04/2020 by Christine GILLIOT Head of Division Coating, Waterproofing, Rendering and Mortars Department Envelope, Insulation and Flooring

² Decisions are published in the Official Journal of the European Union (OJEU), see <u>www.new.eur-lex.europa.eu/oj/direct-access.html</u>.



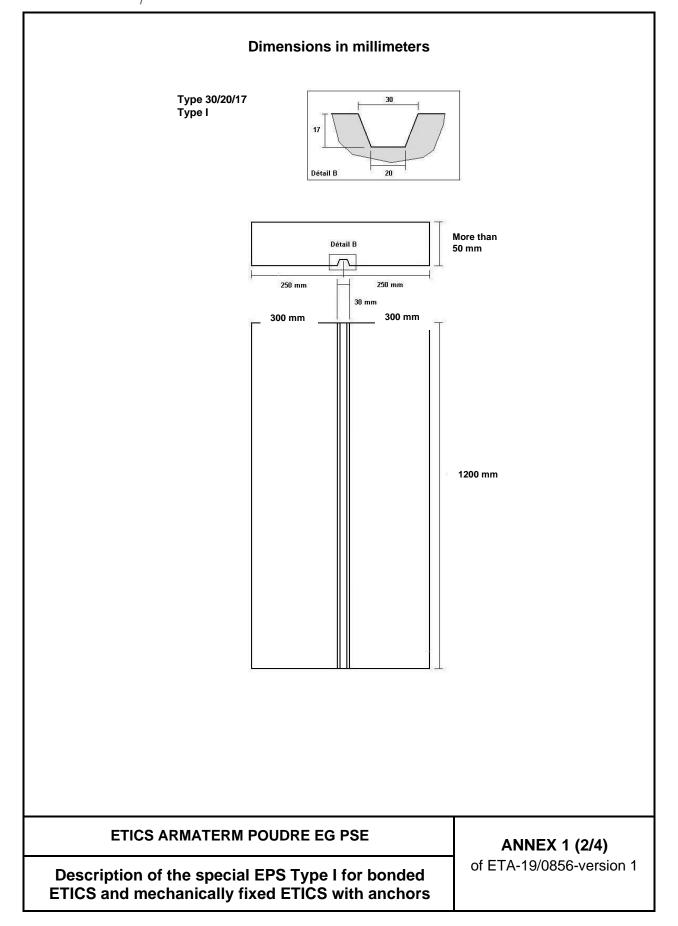
Factory-prefabricated, uncoated boards made of expanded polystyrene (EPS) according to EN 13163 and having characteristics described in the following table. The surface of the boards is homogeneous and without "skin". Coverage (kg/m²) depends on both thickness of the board and density of EPS.

Reaction to fire / EN 13501-1		Class E	
Thermal resist	ance / EN 13163	Defined in the CE marking	
	Thickness / EN 823	± 1.0 mm [T2]	
	Length / EN 822	± 2.0 mm [L2]	
Dimensional tolerances	Width / EN 822	± 2.0 mm [W2]	
	Squareness / EN 824	± 2% [S2]	
	Flatness / EN 825	≤ 5 mm [P5]	
Dimensional stability	Under specified temperature and humidity / EN 1604: 48 h at 70°C	≤ 1% [DS (70,-)1]	
	Under specified temperature and humidity / EN 1604: 48 h at 70°C and 90% RH	≤ 1% [DS(70,90)1]	
	Under laboratory condition / EN 1603	± 0.2% [DS(N)2]	
Water absorpti	on (partial immersion) / EN 1609 – method A	< 1 kg/m ²	
Water vapour o	ater vapour diffusion resistance factor (μ) / EN 12086 20 to 60		
Tensile strengt in dry conditio	th perpendicular to the faces ns / EN 1607	≥ 100 kPa	
Shear strength	/ EN 12090	\geq 0.02 N/mm ²	
Shear modulus	ear modulus / EN 12090 \geq 1.0 N/mm ²		
Dynamic stiffn	ynamic stiffness / EN 29052-1 No performance dete		
Air flow resista	nce / EN 29053	Not relevant	

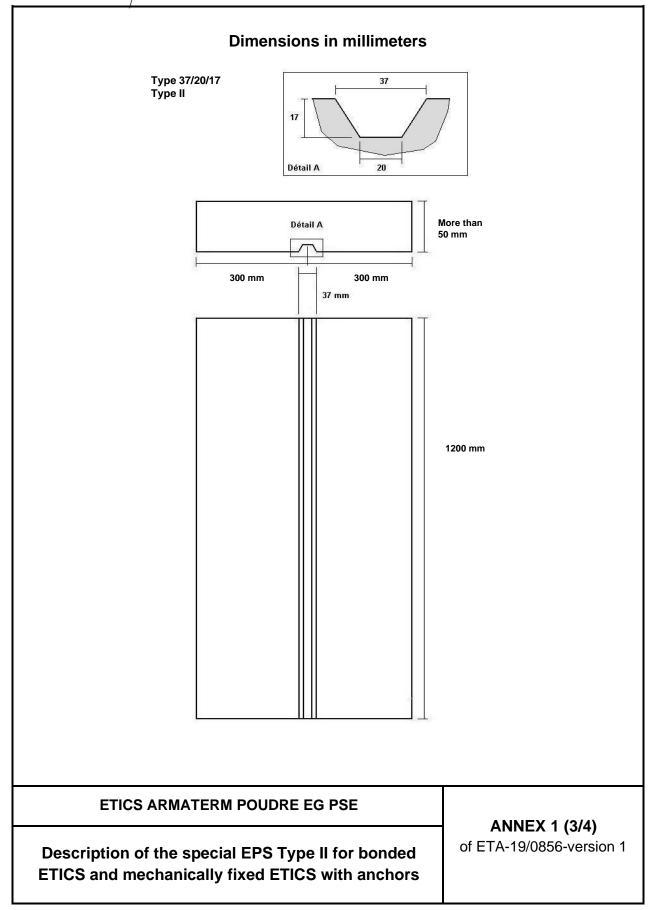
ETICS ARMATERM POUDRE EG PSE

Insulation products for bonded ETICS or mechanicallyfixed ETICS with anchors ANNEX 1 (1/4) of ETA-19/0856-version 1

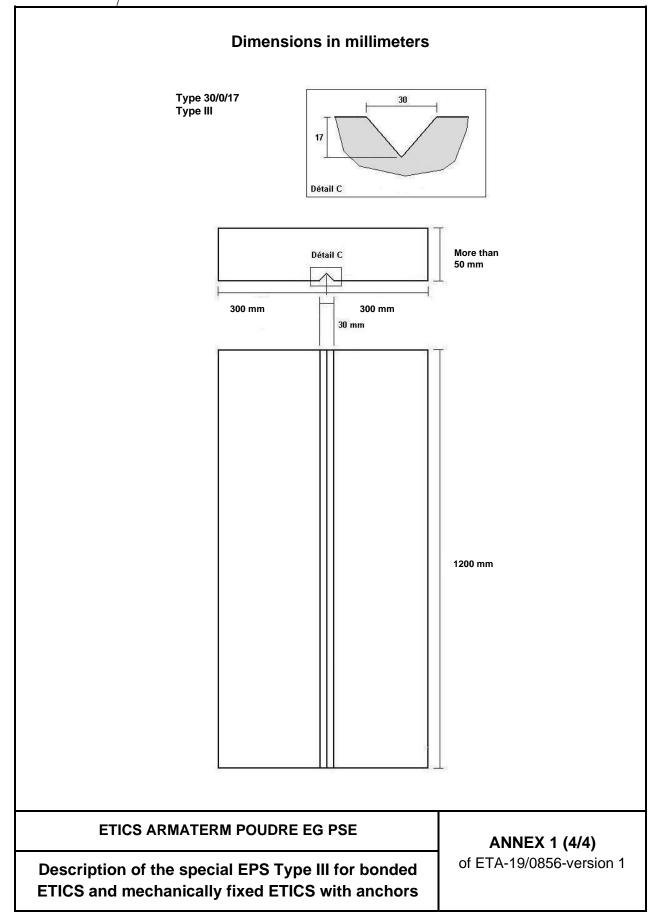














Anchors or powder actuated fastener with ETA according to European Technical Approval Guideline No 014 (hereinafter ETAG 014) or to European Assessment Document (EAD) 330196-ED-0604 (hereinafter EAD "anchors") and 330965-ED-0601 (for the fastener). The anchors are composed of a plastic expansion sleeve with a plate having diameter of 60 mm and a plastic or metallic nail or screw. The powder actuated fastener is composed of a plastic expansion sleeve with a plate having diameter of 60 mm and a plastic expansion sleeve with a plate having diameter of 60 mm and a metallic fastener. Use categories and characteristic resistances in the substrate are given in each anchor / fastener's ETA. Validity of the anchor / fastener's ETA shall be checked before using the anchor / the fastener.

Trade name	ETA reference	Mounting ⁽¹⁾	Plate stiffness (kN/mm)	
Fischer TERMOZ CN 8	ETA-09/0394	а		
Fischer TERMOZ PN 8	ETA-09/0171	а		
Hilti XI-FV (fastener)	ETA-17/0304	а	≥ 0.3	
Koelner KI-10, KI-10M, KI-10PA	ETA-07/0291	а		
Koelner KI-10 N, KI-10 NS	ETA-07/0221	а		
Ejot SDF-S plus 8 UB + Plate element TE	ETA-04/0064	а		
Ejot H1 eco	ETA-11/0192	а		
Ejot H3	ETA-14/0130	а		
Ejotherm STR U, STR U 2G	ETA-04/0023	a, b		
Koelner TFIX-8M	ETA-07/0336	а	≥ 0.6	
Koelner TFIX-8S	ETA-11/0144	а		
Koelner TFIX-8ST	ETA-11/0144	b		
Spit ISO N	ETA-13/0994	а		
Spit ISO S	ETA-13/0560	a, b		
termoz SV II ecotwist	ETA-12/0208	b		

⁽¹⁾ a: surface mounting; b: countersunk mounting.

Additionally, every anchor with an ETA according to ETAG 014 or EAD "anchors" and having the following characteristics can be used:

- plate diameter \geq 60 mm;
- plate stiffness ≥ 0.3 kN/mm according to EOTA Technical Report No 026;
- load resistance of the plate \geq 1.0 kN according to EOTA Technical Report No 026.

These characteristics, the use categories and the characteristic resistances in the substrate shall be taken from the corresponding anchor's ETA.

ETICS ARMATERM POUDRE EG PSE

ANNEX 2

Anchors for insulation product

of ETA-19/0856-version 1



Glass fibre meshes:

- standard meshes: with mesh size between 3 and 6 mm;
- reinforced mesh: implemented in addition to the standard mesh, to improve the impact resistance.

Trade name	Mass per unit area (g/m²)	Residual strength after ageing (N/mm)		Relative residual strength after ageing (%) ⁽¹⁾	
		Warp	Weft	Warp	Weft
Standard meshes					
SSA-1363 F+	167	≥ 20	≥ 20	≥ 50	≥ 50
R 131 A 101 C+	167	≥ 20	≥ 20	≥ 50	≥ 50
R 131 A 102 C+	161	≥ 20	≥ 20	≥ 50	≥ 50
03-1C+	160	≥ 20	≥ 20	≥ 50	≥ 50
Reinforced mesh					
R 585 A 101	700	≥ 20	≥ 20	≥ 40	≥ 40

⁽¹⁾ Percentage of the strength in the as-delivered state.

ETICS ARMATERM POUDRE EG PSE

Glass fibre meshes

ANNEX 3 (1/2)

of ETA-19/0856-version 1



Special mesh "treillis à bossage": preformed glass fibres meshes cut into Glasgitter 50430 / 41241, 2.0 m long. Strip implemented in the groove of "Special" expanded polystyrene panels "Panneaux à bossage".

